Year 2 Learning Grid

This grid provides you with some ideas of how to support your child's learning at home. Your child may like to use this booklet to complete some of the activities from the grid in.



Literacy	Mathematics	Science & Geography	Creative Arts
Choose an activity from the word work grid to practise writing your spelling words.	Collect sticks or random objects and bundle them into groups of 10. Count to see how many groups you have.	Draw a map of your home. Be sure to label the natural and built things.	Do some mindfulness colouring in or drawing to improve your fine motor skills.
Be a detective and look for capital letters and full stops in the editing task cards.	Complete the missing 100s number chart or practise correct number formations using pencils, textas, crayons or can try writing in chalk or with a wet paint brush.	Draw, build or paint a habitat for an animal of your choice. Label its features.	Do some directed drawing (listening and following directions).
Ask an adult to read some stories to you. Then retell the stories by explaining what happened in the beginning, middle and end.	Collect a range of rocks, shells or other small objects to sort into as many equal groups. Such as 4 groups of 5, 3 groups of 3, 2 groups of 4 etc.	Draw and label all the living and non-living things in your home environment.	You may like to use: • Art Hub for Kids on www.youtube.com • Copy a picture from your favourite book.
Read a story and explain how the story reminds you of something in real life.	Use positional language to describe where things are such as over, under, between, left, right etc in your home.	Look and listen to this week's weather and create your own 5-day weather forecast.	Use found objects around your house to make music or build your own instrument.
Use the story map OR story graph to plan	Make patterns using objects found in your	PDHPE (Sport & Health)	Other
your own narrative. You may like to choose a character from your favourite story and create a new one.	home. ABC - Shell, rock, stick, shell, rock, stick AB – spoon, fork, spoon, fork	Set up an obstacle course at your house. Time yourself to see if you can beat it.	Learn to tie your shoe laces on either your own or someone else's shoes.
Using your story plan, write your narrative. Try to include a sizzling start (exciting beginning to your story).	Find 2D shapes around your home to help you design and draw a robot using 2D shapes.	Find some space to do some exercise such as; Star jumps, bear crawls, high knees, sit ups and running on the spot.	Sort your toy box by type, sort the washing into colours, whites and darks or sort washing by who
Write a recount about something exciting you did at home using time connectives – first, then, next and later.	Become a problem solver and complete the math task cards.	Play board and/or cards games with family to practise how to share and take turns.	they belong to.
Phone or speak to another member of	Search for 3D shapes in your house and	Help someone to cook or	Play 'I Spy' with someone
your family and ask them to tell you a	sort them based on their features such as	bake something healthy for	special who lives with you
story about your past.	Cookie jar, can and bottle are cylinders.	everyone to enjoy.	in your house or backyard.

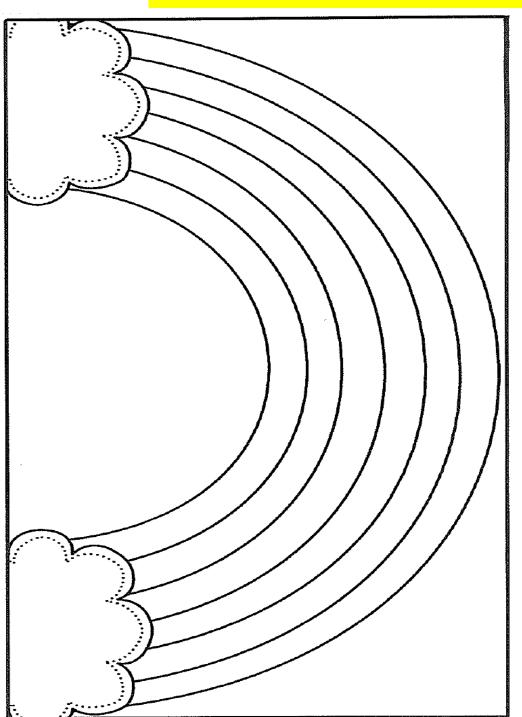


Week 9	Week 10	Week 11
cuff	phew	drift
tiff	aphid	flash
bluff	graph	fleck
fluff	graphs	flesh
fluffy	phase	flinch
scoff	phone	fresh
scuff	phony	theft
stuff	photo	frothing
affect	Daphne	shifting
afford	hyphen	fridge
muffin	Joseph	dwarf
offend	nephew	safely
offer	orphan	wharf
puffer	phobias	knife
effort	photograph	chef
office	phonemes	thief



id	to practise writing	g yo	ur spelling words.		SHIRT TO ACMEN
HIP-AAAAAAAAAAAAAAAAAAAAAAAAAAAAAAAAAAAA	Write your words in the shape of a rainbow in different colours	Rainbow Words	Write all of your spelling words in boxes. Write all the consonants in one colour & all the vowels in a different colour	Consonant Colour Craze	Spelling "Word Work" Choices
	Write your spelling words in the boxes. Then box up each word with an outline	gox It Up	Write spelling words in the boggle grid and then fill the other boxes with random letters. Write down all the words you can find in the grid	Boggle It	ABC Order Put your spelling words in alphabetical order
	Write sentences using your spelling words and underline the words	Be a Sentence Superhero	Write each spelling word into the correct box based on the number of letters	Spelling Sorter	Picture It Write the meaning of 3 spelling words and draw a picture of each







<u>Literacy</u>

Choose an activity from the spelling "word work" grid to practise writing your spelling words.



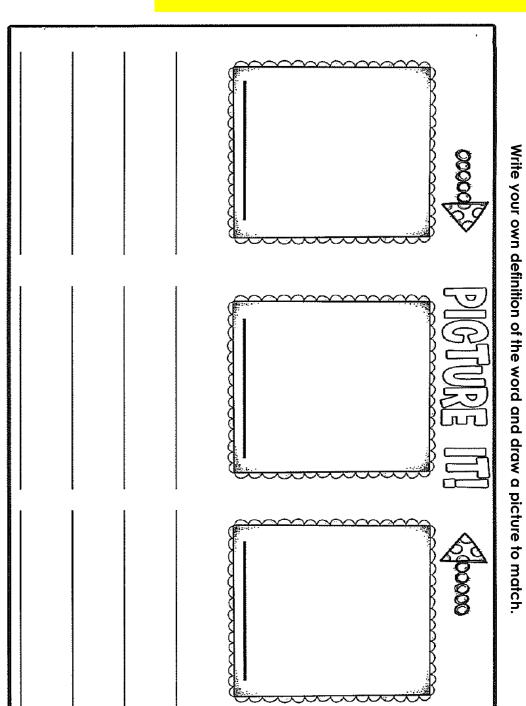


Write your spelling words in the boxes. word by drawing short and tall boxes around the word. Then "Box Up" each



<u>Literacy</u>
Choose an activity from the spelling "word work" grid to practise writing your spelling words.





Choose 2 colours to write the consonants one colour and the vowels in another.

Vowels are: a, e, i, o, u





my family mooved house last week. we now live at number 6 North Street. Mum and Dad painted our new door red and put a pot plant at our front stepps



Find 2 spelling mistakes. Add 2 capital letters and 1 full stop.





jane and i went to a birfday party on Saturday. It was held at Splash Waterpark. we all bought an ice creme



Find 2 spelling mistakes. Add 3 capital letters and 1 full stop.



2 Joe's Pets

joe has three petts. A lizard named spikey, a dog named fluffy and a fish namd goldie



Find 2 spelling mistakes. Add 4 capital letters and 1 full stop.





king Kong has a pet frogg. The name of his frog is Fred. king Kong and Fred live in a castle calld Ruby Castle



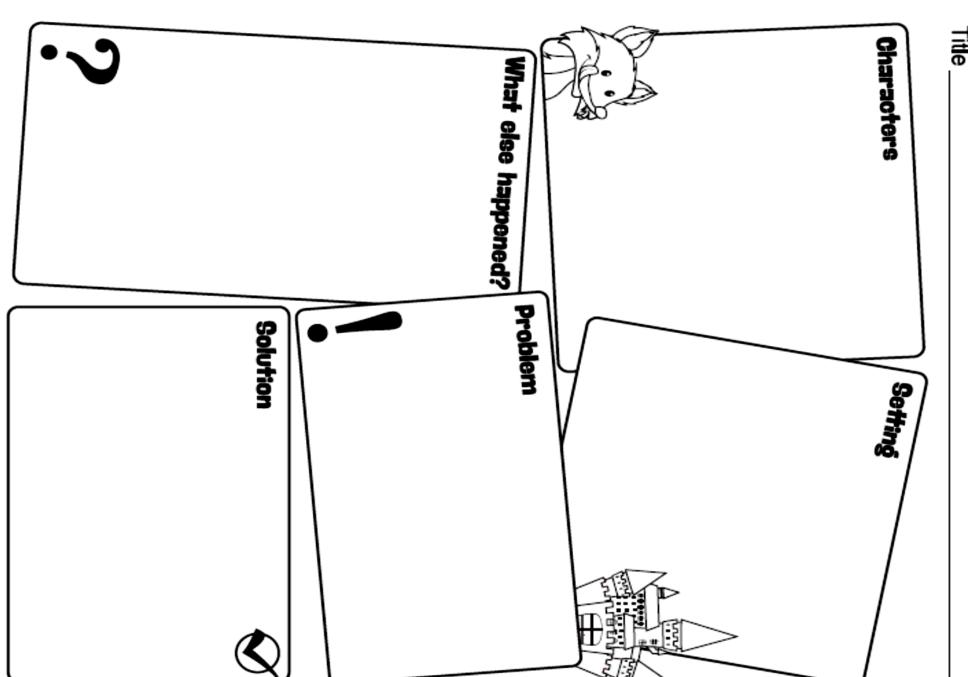
Find 2 spelling mistakes. Add 2 capital letters and 1 full stop.



<u>Literacy</u>

Use the story map or story graph to plan your own narrative.
You may like to choose a character from your favourite story and create a new one.

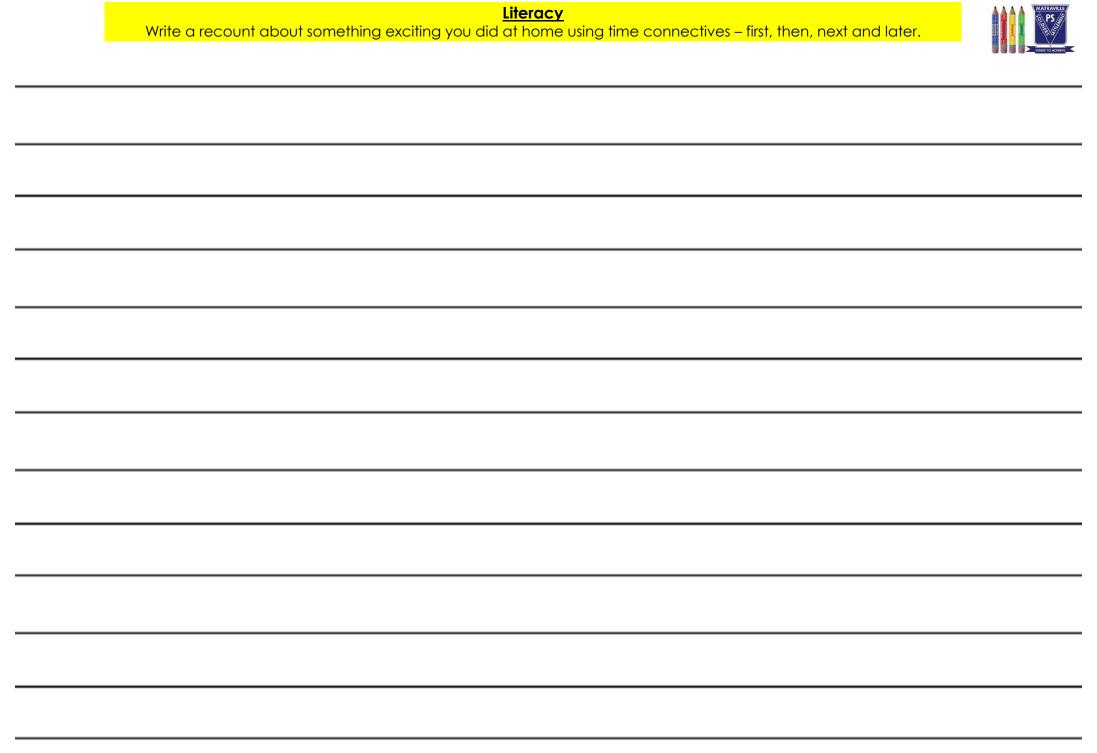


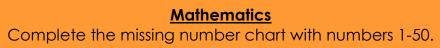


Story Map

Literacy
Using your story plan, write your narrative. Try to include a sizzling start (exciting beginning to your story).










1		3				7		q	
11			14		16		18		20
	22			25			28	29	
31	32		34				38		40
41		43		45		47		49	50
51		53		55		57		59	
	62				66		68		70
71		73		75				79	80
	82		84			87	88		
91		93		95	96			99	100

Mathematics

Make patterns using objects found in your home such as AB – spoon, fork, spoon, fork or ABC - Shell, rock, stick, shell, rock, stick



Finish the following AB and ABC patterns squares below by colouring them in the right order.

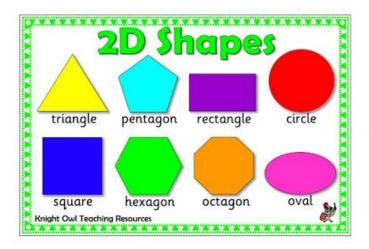



Create or draw your own patterns below using objects from your home.

Mathematics

Find 2D shapes around your home to help you design and draw a robot using 2D shapes.









NUMBER & ALGEBRA

Draw arrays showing 2 groups of 7, 3 groups of 5 and 6 groups of 10.



MEASUREMENT & GEOMETRY

Draw a flip, a slide and a turn of a twodimensional shape of your choice.



NUMBER & ALGEBRA

Draw the coins of your country's currency in order from the least value to the most value.



STATISTICS & PROBABILITY

List 3 everyday events that are likely to happen and explain why.





<u>Science & Geography</u>

Draw a map of your home. Be sure to label the natural and built things.

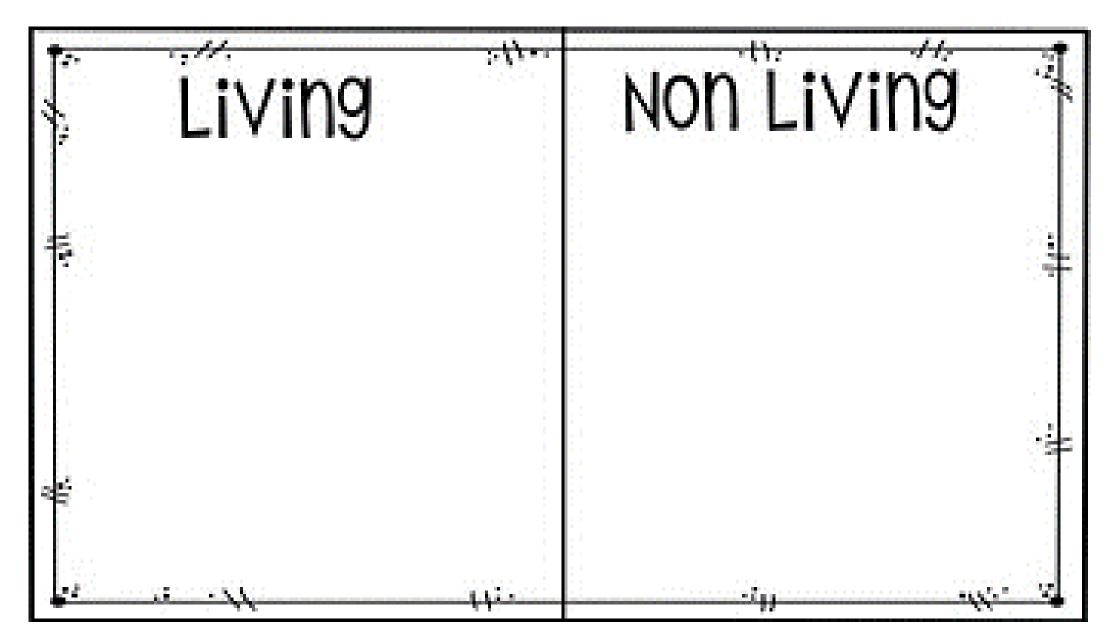


Science & Geography

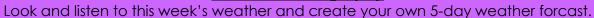
Draw, build or paint a habitat for an animal of your choice. Label its features.







Science & Geography





Meteorologist:_

My Weather Forecast

draw a weather symbol to match the weather Directions: Chart the weather for the week for that day. In each box,

7
 Monday
Tuesday
Wednesday
Thursday
Friddy


Make a prediction: What do you think the weather will be like this weekend? Draw your prediction in the bubble below

Creative Arts

Do some mindfulness colouring in to improve your fine motor skills.







Creative Arts

Do some mindfulness colouring in to improve your fine motor skills.





